
Let's Have a Picnic!

Natasha is setting up for a picnic. She uses a very special blanket, made up of many pieces that are exactly the same size. On top of the blanket, she places a large plate of fruit and a plate of vegetables. How many pieces were used to make the blanket? Using pictures, words, numbers and/or symbols, show

how you figured it out.





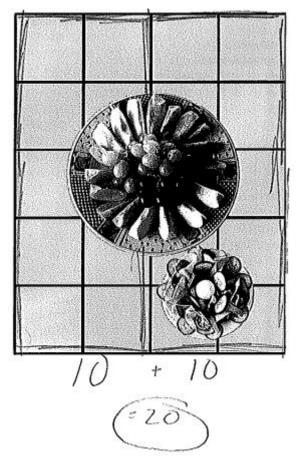
When looking at my paper, you can easily see

- \square My answer.
- ☐ How I figured it out.



Let's Have a Picnic!

Natasha is setting up for a picnic. She uses a very special blanket, made up of many pieces that are exactly the same size. On top of the blanket, she places a large plate of fruit and a plate of vegetables. How many pieces were used to make the blanket? Using pictures, words, numbers and/or symbols, show how you figured it out.





When looking at my paper, you can easily see


- ☐ My answer.
- ☐ How I figured it out.



Let's Have a Picnic!

Natasha is setting up for a picnic. She uses a very special blanket, made up of many pieces that are exactly the same size. On top of the blanket, she places a large plate of fruit and a plate of vegetables. How many pieces were used to make the blanket? Using pictures, words, numbers and/or symbols, show

how you figured it out.



Brain Peak:

When looking at my paper, you can easily see

- \square My answer.
- ☐ How I figured it out.

